FOR INTERIOR DECORATOR

CHICK BLIND ORDER SHEET

FOR OFFICE USE ONLY

Company Name

Order Number

Order Date

Ordered By

Showroom Name

Order Number

Order Date

. Pulley Single (S) / Double (D) See Note 3 . Binding / Lining options Refer to page 4 for code See Note 4 **12. Binding Fabric Code** Chick Design Code Refer to page 3 for code . Adjust for Inside Mount Yes/No See Note 2 14. Lining Fabric Code (If applicable) **07. Mount** Inside (I) / Outside (0) See Note 2 10. Adjustment Cord
Left (L) / Right (R)
See Note 3 **06. Finished Length** Excluding loop (1") cm/inch See Note 1 **13. Binding width** 2.5cm/4cm 1"/1.5" **05. Width** cm/inch See Note 1 02. Reference Quantity # 03. 04. 08. 09. 11. 01.

15. Other Instructions



namay samay

NOTES

ADDITIONAL INFORMATION

1. Dimensions: those stated should refer to the finished dimensions of the blind itself excluding loops; due to the handmade nature of the blinds there should be an expectation of +/-0.5'' / 1.25cm variation; guide width maximum is 80'' / 203cm and maximum drop is 165'' / 420cm, with the greater the width the increased potential for the blind to become misshapen.

2. Inside/outside mount: for inside mount we suggest a total of 1" / 2.5cm deductions to both width and height to help the smooth operation of the blind, however other deductions may be more relevant for your specific circumstance and should be advised by your blind fitter; should we need to make any adjustment to your stated dimensions for an inside mount this must be stated in column 8, and if different from our suggested dimensions this should be stated in box 15; for inside mounts we ensure that any variation in dimension does not exceed the stated dimensions.

3. Pulley options: there is the option of a single or double pulley system (refer to diagrams on next page); for a double pulley system we need to understand whether the adjustment cord is on the left or right side (for single it is always central); for smaller widths a single pulley can work well, however if the drop is long we suggest a double pulley to provide stability.

4. Binding/lining options: standard binding widths are 1" / 2.5cm or 1.5" / 4cm; our standard binding is a mid weight linen in cream (L-100), beige (L-200) or white (L-300); alternatively we can use a choice of most fabrics from our collection; there is an option to line the blinds in any fabric from our collection.

1. Handmade product: due to the handmade nature of our chick blinds, there should be some reasonable expectation of variation in dimension, weight, tension and colour within and between batches; returns will only be considered where variation is material in nature. We do not guarantee against wear, fading or discoloration, shrinkage, abrasion, or batch variation.

2. Customisation options:

a. Woven threads: our standard thread is natural cream colour; we can however customise this colour to match to your requirement, and can also customise the binding colour to match.

b. Fitting: 1" loops are attached to the top of the blind as standard; we can however customise the fitting as appropriate.

c. Customer's Own Material (COM): we prefer not to apply COM due to the cost and timing uncertainty of getting the fabric to us in India.

DESIGN OPTIONS




D1-01 Safety Pin

- D1-02 Chicken Coop
- **D1-03** Casablanca


D1-04 Spellbound


D1-05 Tangier

PULLEY OPTIONS



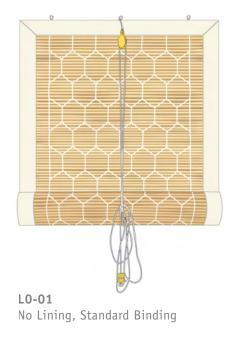
Double Pulley, adjustment cord – Left



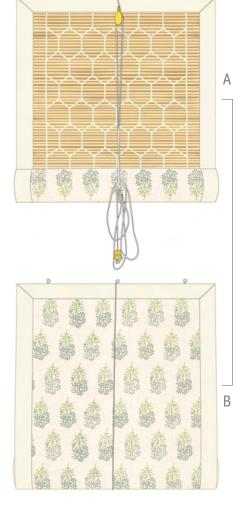




Single Pulley

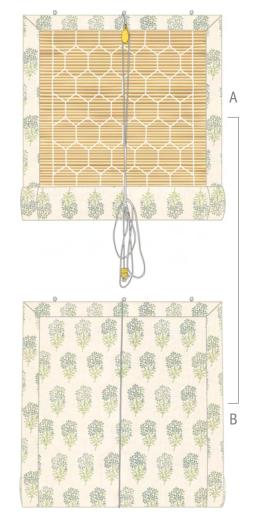






L1-01

[A & B: Shown from Front & Back] Fabric Lined, Standard Binding, Bamboo facing inside NB: Print is inverted on the back



L1-02

[A & B: Shown from Front & Back] Fabric Lined, Printed Binding, Bamboo facing inside

NB: Print is inverted on the rolled area on the front



Fabric Lined, Standard Binding, Bamboo facing outside



L1-04 Fabric Lined, Printed Binding, Bamboo facing outside

LO-02 No Lining, Printed Binding